

Challenges in developing antimicrobial polymers

A NAMRIP pump-priming project

Dr Simon Dennington, Dr Sandra Wilks, Prof Mandy Fader 14 December 2015



Aim of our Research Project

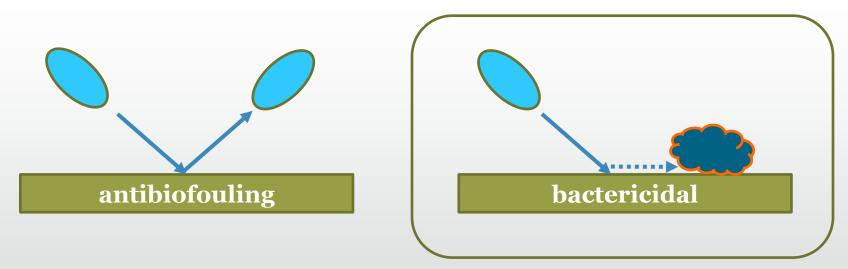
- **NAMRIP** funded a short "pump priming" project
- The aim was to make a type of polymer (plastic) for urinary catheters that could **prevent bacteria growing** on them
- Polymers must be:
 - Effective against bacterial biofilm growth
 - Suitable for catheters (i.e. flexible, low friction)
 - Harmless to sensitive human tissue
 - Low cost

If it was EASY someone would have done it!



Antibacterial Surfaces

• "Antibacterial surfaces may repel or resist the initial attachment of bacteria by either exhibiting an **antibiofouling** affect or by inactivating any cells coming into contact with the surface, causing cell death, therefore exhibiting a **bactericidal** effect"



Hasan, J., et al. (2013). "Antibacterial surfaces: the quest for a new generation of biomaterials." <u>Trends in Biotechnology 31(5): 295-304.</u>



Bactericidal Surfaces

• Easiest way is to **add** something **toxic** to the plastic:

SILVER: effective, depends on leaching of Ag⁺ ions Silver is applied to textiles, wound dressings
QUATS: quaternary ammonium compounds
Well-known as biocides and disinfectants

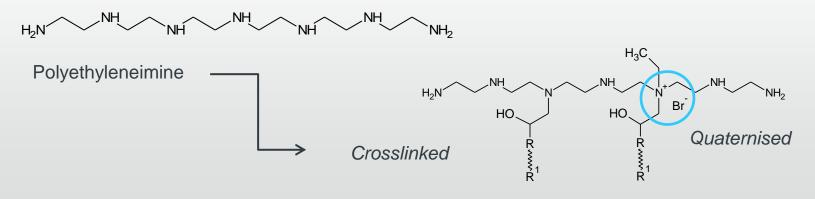
• However, **toxic** materials mixed in to the plastic are slowly released to kill bacteria – could also be harmful to the user



QPEI

• Can the polymer itself be made to kill bacteria?

- **Polyethyleneimine** is a syrupy liquid polyamine that dissolves in water: *crosslink* the polymer to make it insoluble
- *Crosslinked quaternised polyethyleneimine* [**QPEI**] has been claimed as an antibacterial material e.g. for use in dental fillings
- Attraction between the cationic polymer and the bacterial cell wall leads to disruption of the membrane and death of the cell





Challenge no 1 – MAKING THE POLYMER

- Followed a published literature method* for making quaternised polyethyleneimine which is crosslinked by epoxy compounds and claimed to be tough and flexible
- Soon found out that the published method didn't work and couldn't work!
 - e.g. "heat with ethyl bromide for 1 hour at 60 $^{\circ}$ C"
 - but the *boiling point* of ethyl bromide is 38° C
- Devised a **new synthetic route** to make these polymers






Challenge no 2 – TESTING THE POLYMER

Any **ZONE OF INHIBITON** around an antibacterial polymer shows that *something is leaching out of the sample*

If you see this in a research – paper it should set off warning bells!




http://archive.bio.ed.ac.uk/jdeacon/microbes/penithum.jpg

Polymers must be rigorously washed to remove *impurities* that could give misleading results (*we did this*)



Polymer Test Results

- Not successful (Sandra Wilks)
- CLEAN polymer has *rough surface texture* when hydrated



RAISES MANY QUESTIONS:

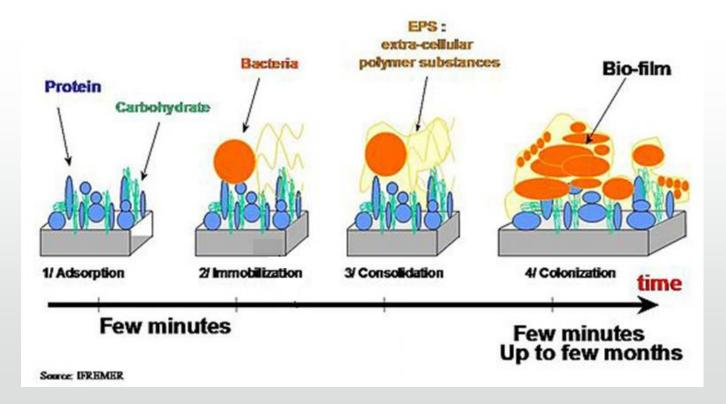
Are the bacteria LIVE or DEAD? Is surface texture important? Change the quaternary type??

More questions than answers... 8



Another complication...

- Bacteria never encounter a pure polymer surface
- The first things to fasten immediately on the surface are **PROTEINS** and **CARBOHYDRATES** which can also blanket the biocidal groups





The Fundamental Question...

- How effective CAN bactericidal polymer surfaces ever really BE?
- The polymer does not dissolve in water so it cannot enter the bacterial cell – it must kill bacteria when they simply settle on it (by disrupting the cell wall)
- If the polymer surface *DOES KILL bacteria on contact*, the dead bacteria will remain there covering the surface and provide a base for further bacteria to settle and grow on

Summary:



- A way of making crosslinked quaternised polyethylenimine with good mechanical properties was developed
- The polymer was cleaned of impurities before testing
- Initial testing did not show anti-biofilm activity
- Further variations of the polymer are available

• CAN this approach be made to work?



Thanks for listening!